
Proprietary and Confidential

TD 26-19(1) TABLED ON DECEMBER 11, 2019



# Pension Administration Report - Retiring Allowances Act and Supplementary Retiring Allowances Act

The Northwest Territories Legislative Assembly

March 31, 2018



.

# **Table of Contents**

.

About This Material	3
Membership Information	4
Asset Information	13
Appendix A - Summary of Positions	17
Appendix B - Historical Interest Rates	19

# **About This Material**

The Northwest Territories Legislative Assembly provides pension benefits to its elected members under the Legislative Assembly Retiring Allowances Act (RAA) and the Supplementary Retiring Allowances Act (SRAA). Section 21 of the RAA and section 11.1 of the SRAA require that a report on the administration of each Act be presented to the Assembly by the Board of Management each fiscal year.

This report summarizes the current active membership, inactive members and plan assets. An appendix to this report summarizes all of the positions held, past and present, of the current 19 members.

# Membership Information

### Overview

There are several categories of membership under the Act:

- Active members are the current elected Members of the Assembly;
- Deferred non-vested members are former Members of the Assembly who left prior to becoming eligible for a pension (vested). If they return to the Assembly and become vested, they will be eligible for their full pensions;
- Deferred vested pensioners are former active members who are entitled to a pension, but have not yet commenced receiving it.
- Pensioners are former members or survivors of former members who are currently in receipt of a pension.

The following table provides a reconciliation of the RAA Plan membership from April 1, 2017 to March 31, 2018:

### RAA

	Active	Deferred NonVested Members	Deferred Vested Pensioners	Pensioners
Members at April 1, 2017	19	13	3	45
New Members				
Retirements				
Terminations <ul> <li>Elected lump sum payment</li> </ul>				
<ul> <li>Elected deferred pension</li> </ul>				
<ul> <li>Combination lump sum and temporary pension</li> </ul>				
<ul> <li>Non–Vested</li> </ul>				
Deaths <ul> <li>No continuation of benefit</li> </ul>				
<ul> <li>Child benefit stopped</li> </ul>				
<ul> <li>With survivor</li> </ul>				
<ul> <li>Survivor entitled to benefit</li> </ul>				
Members at March 31, 2018	19	13	3	45

.

The following table provides a reconciliation of the SRAA Plan membership from April 1, 2017 to March 31, 2018:

### SRAA

	Active	Deferred Vested Pensioners	Pensioners
Members at April 1, 2017	19	8	49
New Members			
Retirements			
Terminations <ul> <li>Elected deferred pension</li> </ul>			
<ul> <li>Non–Vested</li> </ul>			
<ul><li>Deaths</li><li>No continuation of benefit</li></ul>			
<ul> <li>Child benefit stopped</li> </ul>			
<ul> <li>With survivor</li> </ul>			
<ul> <li>Survivor entitled to benefit</li> </ul>			
<ul> <li>Division of Allowances</li> </ul>			
Members at March 31, 2018	19	8	49

### Actives

There are nineteen (19) Members at March 31, 2018. The nineteen (19) Members held the following position(s) at March 31, 2018:

Name	Position(s)
Abernethy, Glen	MLA, Minister
Beaulieu, Tom	MLA, Chairperson
Blake Jr., Frederick	MLA, Deputy Chairperson
Cochrane, Caroline A.	MLA, Minister
Green, Julie A.	MLA, Chairperson
Lafferty, Jackson	MLA, Speaker
McLeod, Robert C.	MLA, Minister
McLeod, Robert R.	MLA, Premier
McNeely, Daniel M.	MLA, Deputy Chairperson
Moses, Alfred	MLA, Minister
Nadli, Michael M.	MLA
Nakimayak, Herb	MLA
O'Reilly, Kevin N.J.	MLA, Chairperson
Schumann, Wally W.	MLA, Minister
Sebert, Louis A.	MLA, Minister
Simpson, RJ	MLA, Deputy Speaker
Testart, Kieron W.G.	MLA, Chairperson
Thompson, Shane A.	MLA, Chairperson
Vanthuyne, Cory E.	MLA, Chairperson

Appendix A contains a detailed history of positions held by current Members.

### Pensioners

On March 31, 2018 there were forty-five (45) prior members or survivors of prior members receiving monthly pensions from the RAA and forty-nine (49) from the SRAA, as outlined in the following table.

On January 1 each year, pensions are increased to reflect changes in the cost of living as measured by the average Consumer Price Index to September 30 of the previous year. The January 1, 2018 increase was 1.50%.

Pages nine (9) and ten (10) show the pensions payable at April 1, 2018 to each Member under both the RAA and the SRAA. The table also shows the amount of pension each Member received in the twelve months from April 1, 2017 to March 31, 2018.

Appendix B provides a history of annual pension increases.

			FOR PRE -1992 RAA BENEFIT AND PRE- 4/1/1996 SRAA BENEFIT		FOR POST-1991 RAA BENEFIT AND POST- 4/1/1996 SRAA BENEFIT			
Pensioner	Date of Temporary Retirement Pension Er	Certain Period/ Temporary Pension End Date	Form of % to Pension G'tee Spouse		Form of % to Pension <sup>1</sup> G'tee Spouse		% to Spouse	
Allen, Roger	1-Nov-2004		n/a	n/a	n/a	J	5	66.7
Allooloo, Titus S.	1-Nov-1995		J	0	75	J	5	66.7
Antoine, James L.	1-Dec-2003		J	0	75	J	5	66.7
Appaqaq, Moses <sup>2</sup>	<b>1</b> -Jan-1995		J	0	75	n/a	n/a	n/a
Arlooktoo, Joe	1-Nov-1991		J	0	75	n/a	n/a	n/a
Ballantyne, Penny A. (spouse)	1-Nov-1995		s	0	0	s	0	0
Bisaro, Wendy	1-Dec-2015		n/a	n/a	n/a	J	5	66.7
Bouchard, Robert D.	1-Dec-2015		n/a	n/a	n/a	J	5	66.7
Braden, William A.	1-Jun-2008		n/a	n/a	n/a	J	5	66.7
Bromley, Robert	1-Dec-2015		n/a	n/a	n/a	J	5	66.7
Cournoyea, Nellie Joy	1-Nov-1995		J	0	75	J	5	66.7
Curley, Tagak <sup>2</sup>	1-Oct-1993		J	0	75	n/a	n/a	n/a
Delorey, Paul A.	1-Nov-2011		n/a	n/a	n/a	J	5	66.7
Dent, Charles A.	1-Oct-2007		J	0	75	J	5	66.7
Elias, Betty A. (spouse)	1-Dec-2003		n/a	n/a	n/a	S	0	0
Fraser, Ellen (spouse)	1-Dec-1983		S	0	0	n/a	n/a	n/a
Gargan, Samuel	1-Jan-2000		J	0	75	n/a	n/a	n/a
Groenewegen, Jane M.	1-Dec-2015		n/a	n/a	n/a	J	5	66.7
Handley, Joseph L.	1-Nov-2007		n/a	n/a	n/a	J	5	66.7
Irniq, Peter	1-Dec-1991		J	D	75	n/a	n/a	n/a
Jacobson, Jackie	1-Dec-2015		n/a	n/a	n/a	L	5	66.7
Kakfwi, Stephen	1-Dec-2003		J	0	75	J,	5	66.7
Krutko, David M	1-Nov-2011	1-Nov-2022	n/a	n/a	n/a	т/Ј	5	66.7
Lafferty, Leon	1-Dec-2003		n/a	n/a	n/a	J	5	66.7
Lewis, Brian W.	1-Nov-1995		J	0	75	J	5	66.7
MacQuarrie, Robert H.	1-May-1990		s <sup>.</sup>	15	0	n/a	n/a	n/a
Marie-Jewell, Jeannie McCallum, Eileen Beatrice	1-Nov-1995		J	0	75	J	5	66.7
(spouse)	1-Nov-1987		S	0	0	n/a	n/a	n/a

Pension Administration Report - Retiring Allowances Act and Supplementary Retiring Allowances Act

-

			FOR PRE -1992 RAA BENEFIT AND PRE- 4/1/1996 SRAA BENEFIT			FOR POST-1991 RAA BENEFIT AND POST- 4/1/1996 SRAA BENEFIT		
Pensioner	Date of Temporary Refirement Dension End	Form of Pension	G'tee	% to Spouse	Form of Pension	G'tee	% to Spouse	
McLaughlin, Bruce A.	1-Nov-1991		s	10	0	n/a	n/a	n/a
McLeod, Michael V.	1-Nov-2012		n/a	n/a	n/a	J	5	66.7
Menicoche, Kevin A.	1-Dec-2015	1-Nov-2026	n/a	n/a	n/a	T/J	5	66.7
Miltenberger, J. Michael	1-Dec-2015		n/a	n/a	n/a	J	5	66.7
Morin, Donald A.	1-Jan-2000		J	0	75	n/a	n/a	n/a
Nerysoo, Richard William	1-Nov-1995		J	0	75	J	5	66.7
Ng, Kelvin	1-Apr-1999		J	0	75	J	5	66.7
Ningark, Celine (spouse)	1-Dec-2016		S	0	0	S	0	0
Ootes, Jake J.	1-Dec-2003		n/a	n/a	n/a	J	5	66.7
Patterson, Dennis G.	1-Nov-1995		J	0	75	J	5	66.7
Pedersen, Asger Rye Petrie, Lynn Marilyn Darlene	1-Nov-1991		S	10	0	n/a	n/a	n/a
(spouse)	1-Apr-2015		S	0	0	n/a	n/a	n/a
Pokiak, Calvin	1-Oct-2007		n/a	n/a	n/a	J	5	66.7
Pollard, John D.	1-Nov-1995		J	0	75	J	5	66.7
Pudluk, Ludy Kalluk	1-Nov-1995		J	0	75	J	5	66.7
Rabesca, James <sup>2</sup>	1-Jan-2000		n/a	n/a	n/a	J	5	66.7
Roland, Floyd K.	1-Jan-2014		n/a	n/a	n/a	J	5	66.7
Searte, David H.2	1-Nov-1992		J	0	75	n/a	n/a	n/a
Sibbeston, Nick G.	1-Nov-1991		J	0	75	n/a	n/a	n/a
Todd, John H.	1-Apr-1999		J	0	75	J	5	66.7
Villeneuve, Robert J.	1-Oct-2007		n/a	n/a	n/a	J	5	66.7
Wah-Shee, James J. <sup>2</sup>	1-Mar-1995		J	0	75	n/a	n/a	n/a
Whitford, Anthony W. J.	1-Dec-2003		J	0	75	S	10	0
Wray, Rita (spouse)	1-Feb-1992		S	0	0	n/a	n/a	n/a
Yakeleya, Norman S.	1-Dec-2015	1-Apr-2024	n/a	n/a	n/a	T/J	5	66.7
Zoe, Henry	1-Nov-1995		J	0	75	J	5	66.7

<sup>1</sup> J = Joint & Survivor; S = Single Life; C = Certain Period; T = Temporary Pension as part of combined lump sum/pension option <sup>2</sup> These members are not entitled to a pension under the SRAA Plan

## **Deferred Vested Members**

The following member has left the Assembly and is entitled to a pension from the RAA:

Name	Date of Termination	Earliest Unreduced Retirement Date
Bell, Brendan R.	October 1, 2007	September 1, 2031
Dolynny, Daryl	November 20, 2015	May 1, 2026
Hawkins, Robert M.	November 20, 2015	June 1, 2031

The following members have left the Assembly and are entitled to a pension from the SRAA:

Name	Date of Termination	Earliest Unreduced Retirement Date
Bell, Brendan R.	October 1, 2007	September 1, 2031
Dolynny, Daryl	November 20, 2015	May 1, 2026
Hawkins, Robert M.	November 20, 2015	June 1, 2031
Lee, Sandy	April 1, 2011	April 1, 2024
Lough, Shawna L. <sup>1</sup>	N/A	April 1, 2028
Nadli, Michael M.	October 14, 2015	November 1, 2024
Nitah, Steven	November 24, 2003	May 1, 2027
Ramsay, Yazmarr D.	November 20, 2015	April 1, 2030

<sup>1</sup> Division of Allowance payment to ex-spouse

.

The RAA and SRAA deferred pensions will be indexed each year until retirement.

•

# Non-Vested Terminated Members (Deferred Non-Vested)

There are thirteen (13) former Members in total who left the Assembly before becoming eligible for a pension. They have not been re-elected for more than two Assemblies; therefore, we have not shown details for these former Members. Such former Members who are re-elected must pay back to the RAA pension fund their contributions that were refunded when they left with interest in order to be reinstated in their previous service.

# Maximum Benefit

Section 20.1 of the Act states that the combined allowance payable under the RAA and the SRAA must not exceed, in total, 75% of the best average earnings of a member at retirement. There are currently no members who will reach the 75% maximum.

# Asset Information

# **Retiring Allowances Act**

#### **Details of the Fund**

The funds are currently held by CIBC Mellon and invested by Connor Clark & Lunn Financial Group (CC&L) and MFS Investment Managers. The details of the fund between April 1, 2017 and March 31, 2018 are summarized below.

Market Value at April 1, 2017	\$ 23,643,500
Contributions	
<ul> <li>Members' Regular Contributions</li> </ul>	\$ 209,965
Other Contributions	0
Assembly Contributions	 0
Investment Income	\$ 1,258,493
Benefits	
<ul> <li>Pension Payments</li> </ul>	\$ (974,915)
<ul> <li>Lump Sum Payments</li> </ul>	 0
Fees	 
<ul> <li>Investment Management Fees</li> </ul>	\$ (88,373)
<ul> <li>Administration Expenses</li> </ul>	(29,009)
Actuarial Consulting Fees	 (31,818)
Other Fees	 (20,177)
Market Value at March 31, 2018	\$ 23,967,666
Amounts Payable and Receivable:	
<ul> <li>Amounts Receivable</li> </ul>	\$ 0
Amounts Payable	 (42,936)
Adjusted Market Value at March 31, 2018	\$ 23,924,730

#### Rate of Return

The fund earned a rate of return of 4.68% (net of all fees and expenses) during the fiscal year.

#### **Interest Credited on Contributions**

The interest credited on required contributions by Members was 1.02% for the period April 1, 2017 to March 31, 2018.

A history of interest rates credited on contributions appears in Appendix B.

# Supplementary Retiring Allowances Act

#### **Details of the Fund**

The assets of the SRAA form part of the Consolidated Revenue Fund and are held by CiBC Mellon and invested by Connor Clark & Lunn Financial Group (CC&L) and MFS Investment Managers. They constitute assets of the Government, not the Assembly. The details of the fund between April 1, 2017 and March 31, 2018 are summarized below:

٠

Market Value at April 1, 2017	\$	33,358,186
Contributions		
<ul> <li>Members' Regular Contributions</li> </ul>	\$	0
<ul> <li>Assembly Contributions</li> </ul>	t this and	0
Other Contributions		0
Investment Income	\$	1,621,984
Benefits		
<ul> <li>Pension Payments</li> </ul>	\$	(1,259,856)
Lump Sum Payments		0
Fees		
<ul> <li>Investment Management Fees</li> </ul>	\$	(121,548)
Administration Expenses	· · · · · · · · · · · · · · · · · · ·	(35,427)
Actuarial Consulting Fees		(31,818)
Other Expenses		(20,177)
Market Value at March 31, 2018	\$	33,511,344
Amounts Payable and Receivable:		
<ul> <li>Amounts Receivable</li> </ul>	\$	0
<ul> <li>Amounts Payable</li> </ul>		(51,975)
Adjusted Market Value at March 31, 2018	\$	33,459,369

#### Rate of Return

.

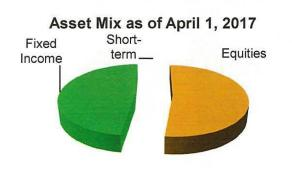
The fund earned a rate of return of 4.32% (net of all fees and expenses) during the fiscal year.

# Asset Mix

The following is a summary of the asset mix of the RAA at April 1, 2017 and April 1, 2018.

### **Retiring Allowances Act**

Assets	April 1, 2017	April 1, 2018
Equities	52%	50%
Fixed Income	48%	50%
Short-Term	0%	0%
Total	100%	100%

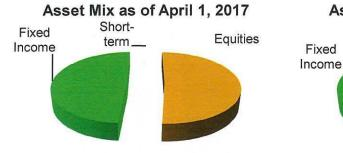


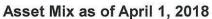
# Asset Mix as of April 1, 2018 Short-Fixed term Equities

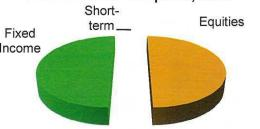
The following is a summary of the asset mix of the SRAA at April 1, 2017 and April 1, 2018.

### Supplementary Retiring Allowances Act

Assets	April 1, 2017	April 1, 2018
Equities	51%	50%
Fixed Income	49%	50%
Short-Term	0%	0%
Total	100%	100%







.....

# Appendix A - Summary of Positions

Below is a history of the positions which the nineteen (19) Members have held and/or are currently holding:

Name	Position	Date in Position	
1. Abernethy, Glen	MLA	October 1, 2007–present	
	Deputy Chairperson	October 19, 2007–September 2, 2011	
	Minister	October 27, 2011-present	
2. Beaulieu, Tom	MLA	October 1, 2007-present	
	Chairperson	October 7, 2008-September 2, 2011	
	Minister	October 27, 2011–December 16, 2015	
	Chairperson	January 11, 2016–present	
3. Blake Jr., Frederick	MLA	October 3, 2011-present	
	Deputy Chairperson	February 18, 2016–present	
4. Cochrane, Caroline A.	MLA	November 23, 2015–present	
	Minister	December 17, 2015-present	
5. Green, Julie A.	MLA	November 23, 2015–present	
· · · · · · · · · · · · · · · · · · ·	Deputy Chairperson	December 17, 2015-present	
6. Lafferty, Jackson	MLA	July 19, 2005-present	
	Chairperson	October 24, 2006–August 30, 2007	
	Minister	October 22, 2007–December 16, 2015	
	Speaker	December 17, 2015-present	
7. McLeod, Robert C.	MLA	November 25, 2004–present	
	Chairperson	November 28, 2007–October 6, 2008	
	Minister	October 7, 2008-present	
8. McLeod, Robert R.	MLA	October 1, 2007–present	
	Minister	October 22, 2007– October 28, 2011	
	Premier	October 27, 2011-present	
9. McNeely, Daniel M.	MLA	November 23, 2015–present	
	Deputy Chairperson	February 18, 2016-present	
10. Moses, Alfred	MLA	October 3, 2011-present	
	Chairperson	December 9, 2011–October 24, 2015	
	Minister	December 17, 2015–present	
11. Nadli, Michael M.	MLA	November 23, 2015–present	
12. Nakimayak, Herb	MLA	November 23, 2015–present	
	Chairperson	February 24, 2016–June 14, 2016	
13. O'Reilly, Kevin N.J.	MLA	November 23, 2015–present	
	Chairperson	March 2, 2016–present	
14. Schumann, Wally W.	MLA	November 23, 2015-present	
-	Minister	December 17, 2015–present	
15. Sebert, Louis A.	MLA	November 23, 2015–present	
• • • • • •	Minister	December 17, 2015–present	

Name	Position	Date in Position November 23, 2015–present	
16. Simpson, RJ	MLA		
	Deputy Speaker	February 18, 2016–present	
17. Testart, Kieron W.G.	MLA	November 23, 2015-present	
	Chairperson	February 25, 2016-present	
18. Thompson, Shane A.	MLA	November 23, 2015-present	
	Chairperson	February 22, 2016-present	
19. Vanthuyne, Cory E.	MLA	November 23, 2015–present	
	Chairperson	June 15, 2016–present	

-

# Appendix B - Historical Interest Rates

Below is a history of interest rates credited on required contributions and a history of cost-of-living increases that have been applied to pensions in payment.

Year Ending March 31	Interest on Required Contributions %	Pension Increase %
2018	1.02	1.50
2017	1.12	<u>1.4</u> 1
2016	1.24	1.27
2015	1.40	1.66
2014	1.45	0.94
2013	1.54	1.95
2012	1.66	2.81
2011	1.88	1.41
2010	1.69	0.57
2009	2.59	2.50
2008	3.10	1.88
2007	2.91	2.23
2006	2.48	2.24
2005	2.78	1.69
2004	2.75	3.29
2003	3.71	1.57
2002	3.73	3.03
2001	4.92	2.55
2000	5.03	1.42
1999	4.22	0.96
1998	4.43	1.87
1997	5.17	1.57
1996	6.09	1.65
1995	7.51	0.64
1994	5.06	1.84
1993	6.25	2.07
1992	6.58	5.83
1991	8.10	4.83
1990	10.33	4.71
1989	_	4.06
1988		4.39
1987		4.14
1986		3.85
1985		4.56
1984	_	7.07
1983		11.45

,

# About Aon

Aon plc (NYSE:AON) is a leading global professional services firm providing a broad range of risk, retirement and health solutions. Our 50,000 colleagues in 120 countries empower results for clients by using proprietary data and analytics to deliver insights that reduce volatility and improve performance.

The information contained herein and the statements expressed are of a general nature and are not intended to address the circumstances of any particular individual or entity. Although we endeavor to provide accurate and timely information and use sources we consider reliable, there can be no guarantee that such information is accurate as of the date it is received or that it will continue to be accurate in the future. No one should act on such information without appropriate professional advice after a thorough examination of the particular situation.

© 2018 Aon. All Rights Reserved.

This document contains confidential information and trade secrets protected by copyrights owned by Aon. The document is intended to remain strictly confidential and to be used only for your internal needs and only for the purpose for which it was initially created by Aon. No part of this document may be disclosed to any third party or reproduced by any means without the prior written consent of Aon.