TABLED DACUMENT NO. 18-13 (6) TABLED ON SEP 2 4 1998

LEGISLATIVE ASSEMBLY RETIRING ALLOWANCE FUND Yellowknife, NT

FINANCIAL STATEMENTS For the Year Ended March 31, 1998



MANAGEMENT'S RESPONSIBILITY FOR FINANCIAL REPORTING

The accompanying financial statements have been prepared by management, which is responsible for the reliability, integrity and objectivity of the information provided. They have been prepared in accordance with generally accepted accounting principles. Where necessary the statements include amounts that are based on informed judgements and estimates by management, giving appropriate consideration to reasonable limits of materiality.

In discharging its responsibility for the integrity and fairness of the financial statements and for the accounting systems from which they are derived, management maintains the necessary system of internal controls designed to provide assurance that transactions are authorized, assets are safeguarded and proper records are maintained. These controls include quality standards in hiring and training employees, written policies and procedures manuals, and accountability for performance within appropriate and well-defined areas of responsibility. The Board's management recognizes its responsibility for conducting the Fund's affairs in accordance with the requirements of applicable laws and sound business principles, and for maintaining standards of conduct that are appropriate.

The Auditors annually provide an independent, objective audit for the purpose of expressing an opinion on the financial statements in accordance with generally accepted auditing standards. The auditor also considers whether the transactions that come to his notice in the course of this audit are, in all significant respects, in accordance with specified legislation and directives from the NWT Legislative Assembly.

The Coles Hewitt group, an independent firm of consulting activities, has been engaged to provide an opinion on the adequacy and appropriation of actuarial valuations of accrued pension benefits of the board.

On behalf of the Management and Services Board

Secretary

July 06, 1998


1 E . (C) _ -01 100 1 1 N a F 2 _ -7

TABLE OF CONTENTS

Auditors'	Report

3

Balance Sheet	1
Statement of Changes in Net Assets Available for Benefits	2
Statement of Obligations for Pension Benefits	3
Notes to the Financial Statements	4 - 8





Gerald F. Avery, F.C.G.A. Douglas E. Cooper, C.G.A. W. Brent Hinchey, B. Comm., C.G.A. Kent D. Ferguson, B. Comm., C.G.A., C.F.E.

Toll-Free: 1-800-661-0787 http://www.averyco.nt.ca 4918 - 50th Street, P.O. Box 1620 Yellowknife, N.W.T. X1A 2P2 Telephone: (867) 873-3441 Facsimile (867) 873-2353

AUDITORS' REPORT

To the Management and Services Board Legislative Assembly Retiring Allowance Fund

We have audited the Balance Sheet of the Legislative Assembly Retiring Allowance Fund as at March 31, 1998, the Statement of Changes in Net Assets Available for Benefits for the year then ended and the Statement of Obligations for Pension Benefits as at March 31, 1998. These financial statements are the responsibility of the Fund's management. Our responsibility is to express an opinion on these financial statements based on our audit.

We conducted our audit in accordance with generally accepted auditing standards. Those standards require that we plan and perform an audit to obtain reasonable assurance whether the financial statements are free of material misstatement. An audit includes examining, on a test basis, evidence supporting the amounts and disclosures in the financial statements. An audit also includes assessing the accounting principles used and significant estimates made by management, as well as evaluating the overall financial statement presentation.

In our opinion, these financial statements present fairly in all material respects the financial position of the Fund as at March 31, 1998 and the results of its operations and the changes in its financial position for the year then ended in accordance with generally accepted accounting principles.

Comparative figures for the prior year were reported upon by another auditor.

Avery, hoyen - lo.

AVERY, COOPER & CO. Certified General Accountants Yellowknife, NT

July 6, 1998

1] 1 Ľ, 1 Π 1]

BALANCE SHEET March 31, 1998

		<u>1998</u>		<u>1997</u>
Accounts Receivable		11,755	2	64,838
		16,296		69,379
INVESTMENTS		x	12	
Retiring Allowance Fund (Notes 2 and 3)	_1	15,816,519		13,205,406
	\$ <u></u>]	5,832,815	\$ <u>_</u>	13,274,785
LIABILITIES				
CURRENT				
Accounts Payable	\$	13,237	\$	116,143
FUND BALANCE				
RETIRING ALLOWANCE FUND BALANCE				
Net Assets Available for Benefits per page 2 (Note 4)	_	15,819,578		13,158,642
	\$	<u>15.832.815</u>	\$	13,274,785

APPROVED Director Director Last

See the accompanying notes.

3


1

P -1 1 -d al. -1 1] 1 11 η 4

STATEMENT OF CHANGES IN NET ASSETS AVAILABLE FOR BENEFITS For the Year Ended March 31, 1998

	<u>1998</u>	<u>1997</u>
INCREASE IN ASSETS		
Contributions	\$ 129,294	\$ 226,762
Interest and Dividends	1,091,436	1,418,198
	1,220,730	1,644,960
Current Period Change		
in Fair Market Value of Investments	2,065,711	447,291
Total Increase in Assets	3,286,441	2,092,251
DECREASE IN ASSETS		
Benefits		
Pension Payments	553,268	382,623
Termination Payments		1,699
Total Benefits	553,268	384,322
Administrative		
Investment Management Fees	-	53,358
Actuary Fees	72,237	58,925
Total Administrative	72,237	112,283
Total Decrease in Assets	625,505	496,605
INCREASE IN NET ASSETS	2,660,936	1,595,646
NET ASSETS AVAILABLE FOR BENEFITS		
- BEGINNING OF YEAR	13,158,642	11,562,996
- END OF YEAR	\$ <u>15,819,578</u>	\$ <u>13,158.642</u>

See the accompanying notes.




STATEMENT OF OBLIGATIONS FOR PENSON BENEFITS

March 31, 1998

	<u>1998</u>	<u>1997</u>
ACTUARIAL PRESENT VALUE OF DEFINED BENEFITS		
Active Members Pensioners	\$ 2,083,000 7,528,000	\$ 1,936,000 7,613,000
Total Ongoing Plan Liabilities (Note 4)	9,611,000	9,549,000
ACTUARIAL VALUE OF NET ASSETS AVAILABLE FOR BENEFITS		
Net Assets available for benefits (per page 2)	15,819,578	13,158,642
Adjusted Actuarial Value of Net Assets Available For Benefits	15,819,578	13,158,642
EXCESS OF ACTUARIAL VALUE OF NET ASSETS OVER ACTUARIAL PRESENT VALUE OF DEFINED BENEFITS	\$ <u>6,208,578</u>	\$ <u>3,609,642</u>

See the accompanying notes.



NOTES TO THE FINANCIAL STATEMENTS

March 31, 1998

NOTE 1 DESCRIPTION OF PLANS

a) General

The fund was established pursuant to the Legislative Assembly Retiring Allowances Act and is administered by the Management and Services Board. The Act provides retiring allowances on a contributory, defined benefit basis to Members of the Legislative Assembly of the Northwest Territories who have been Members at any time for six or more years prior to October 16, 1995 or four or more years after October 16, 1995, commencing March 10, 1975, the date of the first fully elected Legislative Assembly.

- b) The following description of the Legislative Assembly Retiring Allowance Plan is a summary only. For more complete information, reference should be made to the Plan agreement.
 - 1) Funding Policy

The Legislative Assembly Retiring Allowance Act requires that the plan sponsor, the Government of the Northwest Territories, must fund the benefits determined under the Plan. The determination of the value of these benefits is made on the basis of a triennial actuarial valuation for the fund (See Note 4).

In accordance with the Trust agreement, Plan members are required to contribute 6.5% of their salary and per diem allowances to the Plan. Employer contributions required are equal to the amount certified by the Actuary as being necessary to fully fund the benefits accruing under the Plan, less the amount of required employee contributions. Any surplus existing in the Plan may be used to reduce the required employer contributions. Any deficit existing in the Plan must be specifically funded in accordance with the requirements of the Pension Benefits Standards Act.

- 2) Normal Retirement Age
 - a. Service Prior to 1992

Age 55

b. Service After 1991

The earliest of:

age 60

30 years of service

age plus service equals 80



NOTES TO THE FINANCIAL STATEMENTS

March 31, 1998

NOTE 1 DESCRIPTION OF PLANS - cont'd

3) Retirement Pension

A retirement pension is payable to a member, based on 2% of the average best earnings over four consecutive years as an MLA multiplied by Credited Service as an MLA.

PLUS

2% of the average best earnings over four consecutive years in each positions of Minister, Speaker or Chairperson multiplied by Credited Service for each position. A position must be held for at least one year for a pension to be paid, and the pension for each position is calculated separately.

4) Early Retirement

A member may retire at any time upon ceasing to be a member of the Assembly. A Member retiring prior to Normal Retirement Age shall receive:

a. Service prior to 1992

A pension which is actuarially equivalent to the pension calculated as if the member was 55.

b. Service after 1991.

A pension which is reduced by .25% for each month a member retires before the Normal Retirement Age.

5) Late Retirement

Up to age 69.

6) Maximum Allowance

For benefits earned after 1991, the annual retirement pension payable shall not exceed the lessor of:

- a. the defined limit as prescribed under the Income Tax Act of Canada for the year in which the pension commences, times the years of credited service after 1991;
- b. 2% of the average annual indexed pensionable remuneration, times the years of credited service after 1991.

5

7 d ĥ J η 7 _ 2] 1 7 4 _ 1]]] 1

NOTES TO THE FINANCIAL STATEMENTS

March 31, 1998

NOTE 1 DESCRIPTION OF PLANS - cont'd

- 7) Form of Pension
 - a. Service Prior to 1992

The normal form of payment is a joint and 75% survivor pension reducing on the death of the Member.

Each dependent will receive a pension of 10% of the retirement pension (to a maximum total of 25%) if the spouse survives. If there is no surviving spouse, a benefit of 25% of the retirement pension (to a maximum total of 100%) will be paid to each dependent.

b. Service After 1991

The normal form of payment for service after 1991 is a joint and 66-2/3% survivor pension reducing on the death of the Member with a guarantee of 100% of the first 60 monthly payments in any event.

Each Dependent will receive a pension of 10% of the retirement pension (to a maximum total of 25%) if the spouse survives. If there is no surviving spouse, a benefit of 100% shall be divided by the number of children for the first 60 monthly payments after the Member's pension commencement and then 25% of the benefit thereafter.

8) Increases in Pension

Pensions in pay and deferred pensions are increased every January 1st based on increases in the Consumer Price Index up to the preceding September 30th.

9) Pre-Retirement death Benefits

If a member or Former Member dies before retirement and is not eligible to receive a pension, his accumulated contributions with interest will be returned to the beneficiary. If he was eligible to receive a pension, it will be assumed that the Member retired on the day preceding his death and elected the normal form of pension.

10) Withdrawal Benefits

A Member who terminates with four or more years of service or serves at least one full term as a Member of the Assembly is entitled to a retirement pension. All other Members who terminate will receive a lump sum payment of their accumulated contributions with interest.



NOTES TO THE FINANCIAL STATEMENTS

March 31, 1998

NOTE 2 SIGNIFICANT ACCOUNTING POLICIES

a) Basis of Presentation

These financial statements are prepared on the going concern basis and present the aggregate financial position of the Plan as a separate financial reporting entity independent of the sponsor and plan members. The financial statements are prepared to assist plan members and others in reviewing the activities of the Plan for the fiscal period but they do not portray the funding requirements of the plan nor the benefit security of individual plan members.

- b) Contributions are recognized in the accounts on an accrual basis based on earnings as reported by the members' employers.
- c) Pension and termination benefits are shown as expenditures in the year of payment.
- d) Investments for the Legislative Assembly Retiring Allowance Fund are stated at fair market value.
- e) Prior year's figures have been restated, where applicable, to conform to current year's presentation.

NOTE 3 INVESTMENTS - RETIRING ALLOWANCE FUND

	<u>1998</u>	%	<u>1997</u>	%
Funds Managed by Investment Counsellors Cash and Cash Equivalents	27,456	0.2	34,728	0.3
RT Capital Balance Fund (Cost \$11,833,114; 1997-\$10,812,877)	15,260,066	96.5	12,524,838	94.8
Confederation Life Real Estate Board (Cost \$143,749; 1997-\$605,021)	80,622	0.5	240,866	1.8
NWT Legislative Assembly Building Society Series A Bonds (Cost \$396,602; 1997-\$404,974)	448,375	2.8	404,974	<u>3.1</u>
\$	15.816.519	<u>100</u>	\$ <u>13,205,406</u>	100



NOTES TO THE FINANCIAL STATEMENTS

March 31, 1998

NOTE 4 OBLIGATIONS FOR PENSION BENEFITS

The present value of accrued pension benefits was determined using the projected accrued benefit method prorated on service and the plan administrator's best estimate assumptions. The most recent actuarial valuation was made as of April 1, 1996 by the Coles Hewitt group, a firm of consulting actuaries. This actuarial valuation report was prepared to March 31, 1998 using the projected accrued benefit actuarial cost method (also known as the projected unit credit method), prorated on service. The report was prepared in accordance with accepted actuarial practice and in accordance with Section PS3250 of the CICA Public Sector Accounting and Auditing Handbook.

The principal components of changes in actuarial present values during the year were as follows:

Actuarial present value of accrued pension benefits		
- beginning of year	\$	9,549,000
Cost of Amendments		(690,000)
Interest accrued on benefits		785,000
Benefits accrued		558,000
Benefits paid	3 .	(591,000)
Actuarial present value of accrued pension benefits		
- end of year	\$_	9,611,000

The assumptions used in determining the actuarial value of accrued pension benefits were developed by reference to expected long-term market conditions. Significant long term actuarial assumptions used in the market valuation were:

	<u>1998</u>	<u>1997</u>
Asset rate of return	8.0%	7.0%
Rate of salary increase	5.0%	4.5%

The actuarial value of net assets available for benefits was determined based on market value on March 31, 1998.

